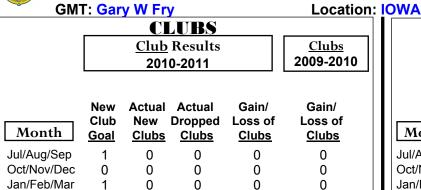

Totals


2010-2011 GMT Reports for District (or Undistricted) District 9 EC



Club Results 2010-2011 Goal, New, Dropped, Gain/Loss 0.8 0.6 0.4 0.2 Jul/Aug/Sep Oct/Nov/Dec Jan/Feb/Mar Goal Actual Dropped Gain Loss

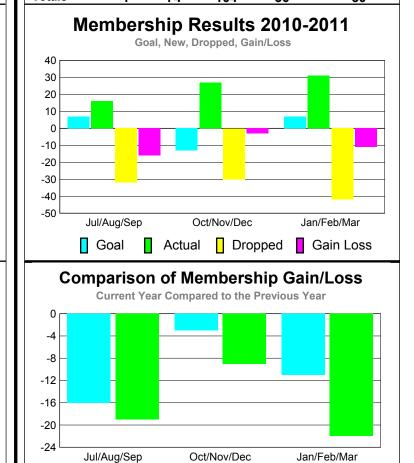


YTD Status Quo Clubs 2010-2011



Total Status Quo Members Status Quo Clubs

GMT CA: 1 MEMBERSHIP **Membership** Results <u>Membership</u> 2010-2011 2009-2010 Actual Gain/ Net **Actual** Gain/ Memb New Dropped Loss of Loss of Month **Memb** Goal Memb Memb Memb Jul/Aug/Sep -16 -19 7 16 -32 Oct/Nov/Dec -13 27 -30 -3 -9 Jan/Feb/Mar -22 31 -42 -11 Totals 74 -104 -30 -50



Gender Comparison 2010-2011

Previous Year

Current Year

